

128th April 7–10, 2019

Santa Ana Pueblo, New Mexico

State of the Association









128th April 7–10, 2019

Santa Ana Pueblo, New Mexico

State of the Association







128th April 7–10, 2019

Santa Ana Pueblo, New Mexico

LEAD THE COLD CHAIN

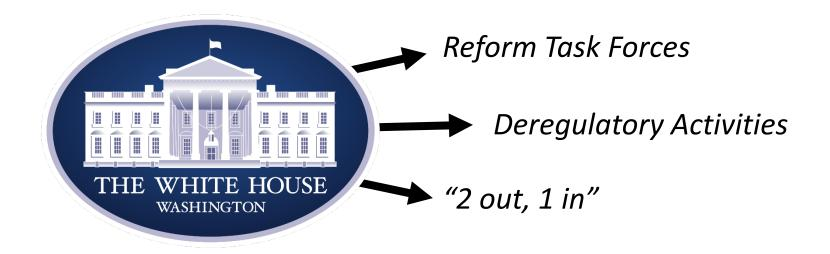




Political Climate



Trump Administration Continuing Regulatory Reform Efforts





Reform Results in 2018

12 TO 1
DEREG TO REG RATIO

\$23 BILLION IN NET SAVINGS

176
DEREGULATORY ACTIONS

GCCA Actively Engaged

20+ legislative and regulatory coalitions

Annually signs

dozens of letters

and public

comments

- ✓ Trade
- ✓ Taxes
- ✓ Food
- **✓** EPA
- **✓** OSHA
- ✓ Labor
- ✓ Transportation
- ✓ Small business



GCCA Regulatory Reform Initiatives

- 1 Improve the FSIS Export Certification Process for meat and poultry
- 2 Reform the EPA's ammonia release policies
- Increase the IDLH from 300ppm to 500ppm and allow APR use up to 500ppm
- Permit workers to enter reduced oxygen
 environments without SCBAs under certain protocols



Improving FSIS Export Procedures









Global Efforts







Cold Chain Policy Forum



128th

April 7-10, 2019

Santa Ana Pueblo, New Mexico

Cold Chain Policy Forum – Who Should Attend



Senior Executives with compliance and regulatory responsibility

Members of Safety and Government

Affairs Committees

D.C. POLICY EVENT

- Owners / CEOs
- Senior Executives with compliance and regulatory responsibility
- Members of Safety and Government Affairs Committees

Cold Chain Policy Forum – Program Content



Cold Chain Policy Forum - Agenda Highlights

Monday, July 29, 2019

Welcome Reception



Tuesday, July 30, 2019

- Education Breakout Sessions
- General Session & Lunch
- Committee Meetings/Industry Partner Meetings
- Reception & Dinner

Wednesday, July 31, 2019

- Breakfast & Agency Meeting Orientation
- Agency Visits
- Closing General Session (Agency Debrief) & Lunch





128th April 7–10, 2019

Santa Ana Pueblo, New Mexico

State of the Association







128th April 7–10, 2019

Santa Ana Pueblo, New Mexico

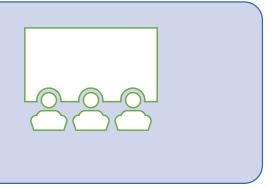
Develop Talent

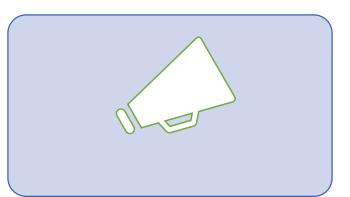






Education







Monday, 10 June

1/2 Day Educational Conference

Opening Keynote & Luncheon

Breakout Sessions 12 *different sessions*

Tuesday, 11 June

Regional Roundtables

discuss best practices with regional peers

Committee Meetings

select committees

Show Floor Education

focus on innovations, new technologies

Wednesday, 12 June

Committee Meetings

select committees

Show Floor Education

focus on innovations, new technologies



"We held our semi-annual meeting of all managers across Canada at the Cold Chain Expo. We brought everyone together to accomplish our own company objectives and capitalize on the quality education that GCCA had programmed during the two-and-a-half-day conference at the expo. GCCA also helped us with meeting logistics and provided complimentary meeting space for our company meetings; making it easy on us from a planning perspective. I encourage all IARW warehouse members to consider hosting your management meeting at the Expo."

Greg Laurin, President





GCCA'S Core Provider of Education & Training





















NEW! Online Courses







• Cold Chain: The Indispensable Link – Gives an introduction to the temperature-controlled supply chain



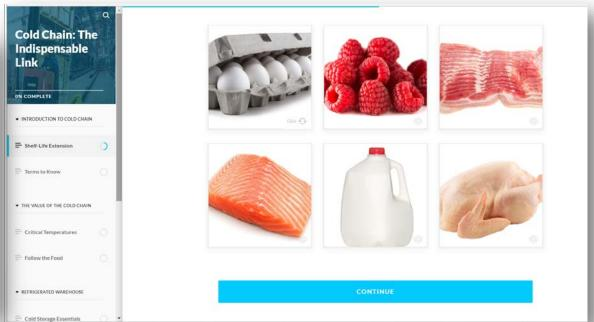
 GCCA: Forging a Strong Cold Chain – Shows how every employee can maximize GCCA resources



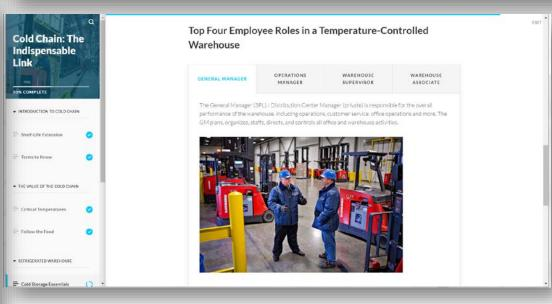
 Maximizing Talent: A Situational Approach – Through industry-specific scenarios, trains managers on approaching different employee situations

































SnoTemp°



MINNESOTA FREEZER WAREHOUSE CO.





128th April 7–10, 2019

Santa Ana Pueblo, New Mexico

State of the Association







128th April 7–10, 2019

Santa Ana Pueblo, New Mexico

SUPPLY CHAIN PROFITABILITY







128th April 7–10, 2019

Santa Ana Pueblo, New Mexico

Energy Excellence





Year One Participation

1 5 5 facilities engaged





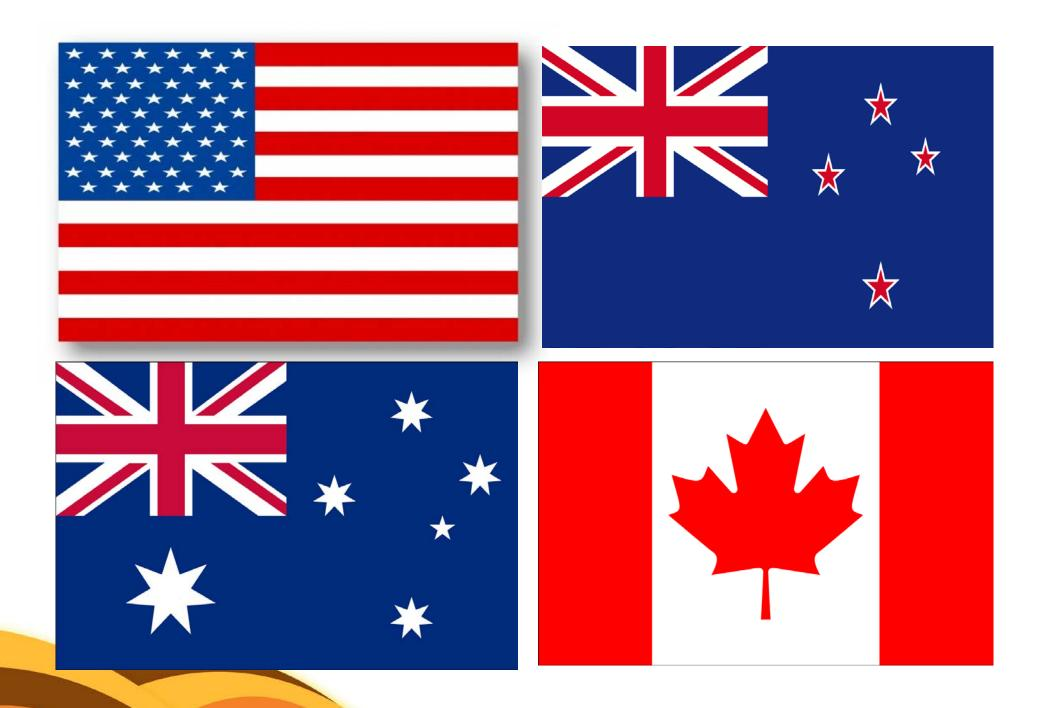




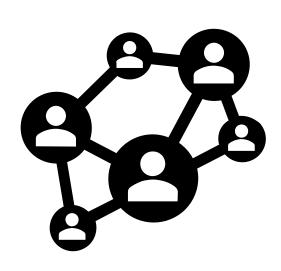










What's in it for you?







TECHNICAL EDUCATION PROGRAMS



FACILITY-LEVEL AWARENESS



What's in it for them?







2020 Goal - PREDICTIVE ANALYTICS







April 7-10, 2019

Santa Ana Pueblo, New Mexico

Productivity & Benchmarking





2019 Platform

Productivity and Benchmarking Survey



You are signed in as: Stephen Neel Warehouse: Company 2-HQ

My Warehouse 🔻 Compare by Question ▼

Generate Reports

Year: 2018 ▼

My Warehouse

Compare by Question

Generate Reports

Click the links under each section to enter your data (start with Profile). If your company has multiple warehouses, you should have an account for each warehouse. If you need help, contact GCCA at benchmark@gcca.org for an account for each warehouse location.



Profile

- O Facility Information
- O Space Usage Equipment

0 of 32 questions answered



Operations

- OLabor
- O Salary Data
- O Energy Management

0 of 50 questions answered



Financial

- Revenue **O** Expenses
- 0 of 21 questions answered

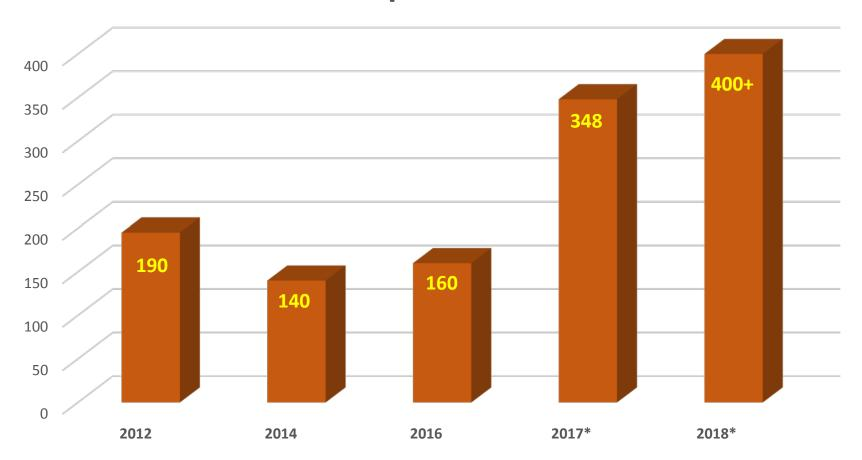
Key Performance Indicators

- Revenue and Pallet KPIs
- Labor KPIs
- Operating Expense KPIs

Percentage completion: 0%.

For access to available results, you must answer 50% and all required questions.

PBR Participation over Time

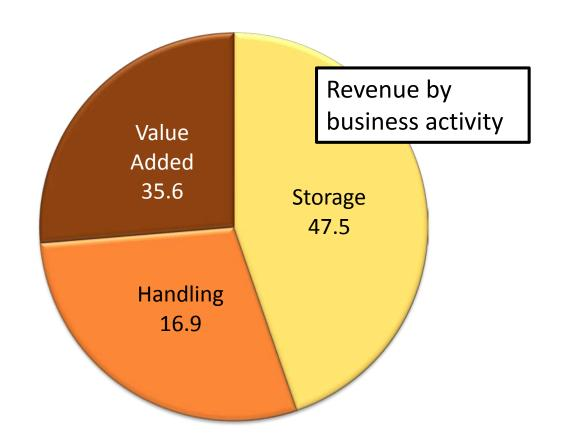


Sneak Peek at FY2018 – How will you compare?

190 participants to date

Throughput: Median of 135,000 pallets / Median of 380,000 pallets for large facilities (+8 mil ft³⁾

EBITDAR: Median of \$2,943,000







IARW-WFLO Convention

April 7-10, 2019

Santa Ana Pueblo, New Mexico

The Cold Chain Index

Dr. Victoria Salin, Professor, Texas A&M University V-salin@tamu.edu





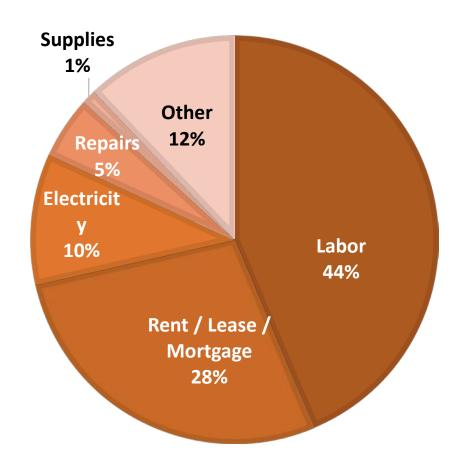
Cold Chain Index

The Cold Chain Index was created to track the year-to-year growth rates of costs.

- Using mainly official sources of economic data.
- Why? Credible to all.
- Customized to the region (for labor) and state (for electricity).

The current release is the growth rate in expenses in the Q4-2018 compared with the Q4-2017







Expenses for refrigerated warehouses rose by 3.24% from 2017Q4 to 2018Q4 (natl. average)

National baseline	Q4 17-18	Q3 17-18	Q2 17-18	Q1 17-18
Labor	3.492%	3.800%	3.539%	3.636%
Electric	1.189%	-0.138%	0.000%	2.410%
Rent	4.161%	2.763%	3.552%	3.801%
Supplies	2.493%	2.671%	2.114%	2.019%
Maintainance	2.243%	2.763%	3.552%	3.801%
Other	2.493%	2.671%	2.114%	2.019%

National Average: 2018Q4 vs 2017Q4



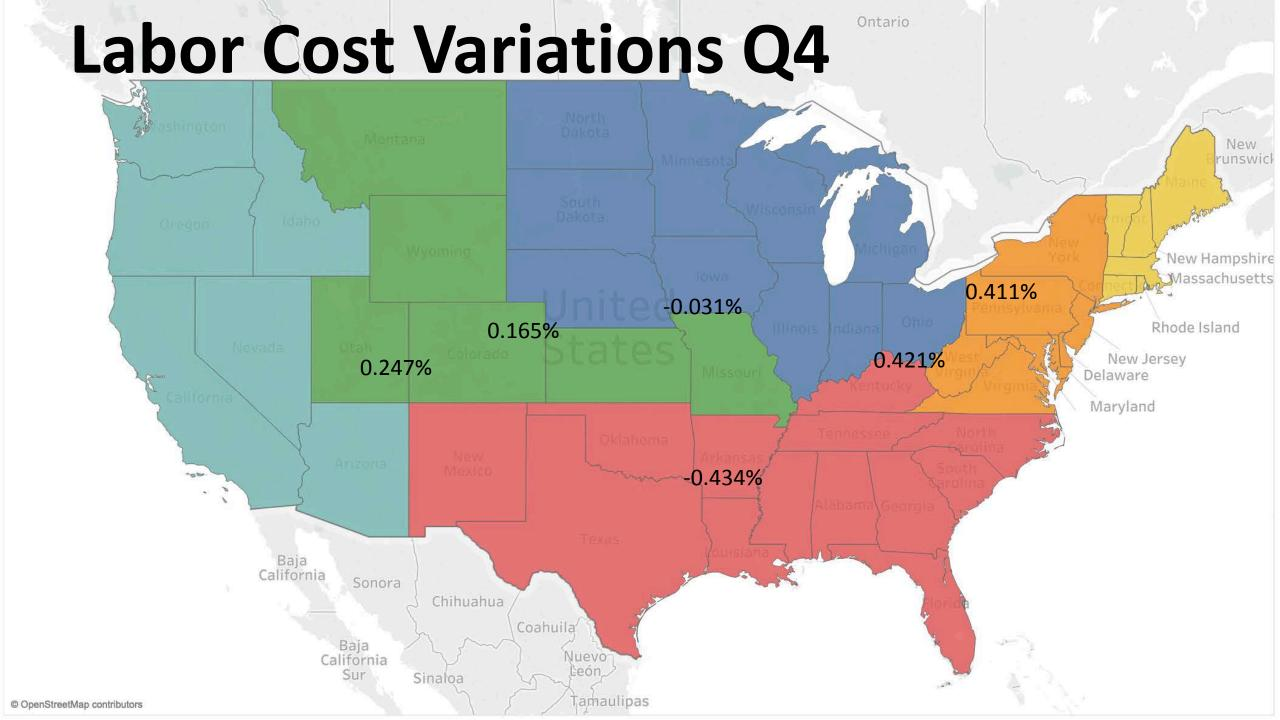
Template

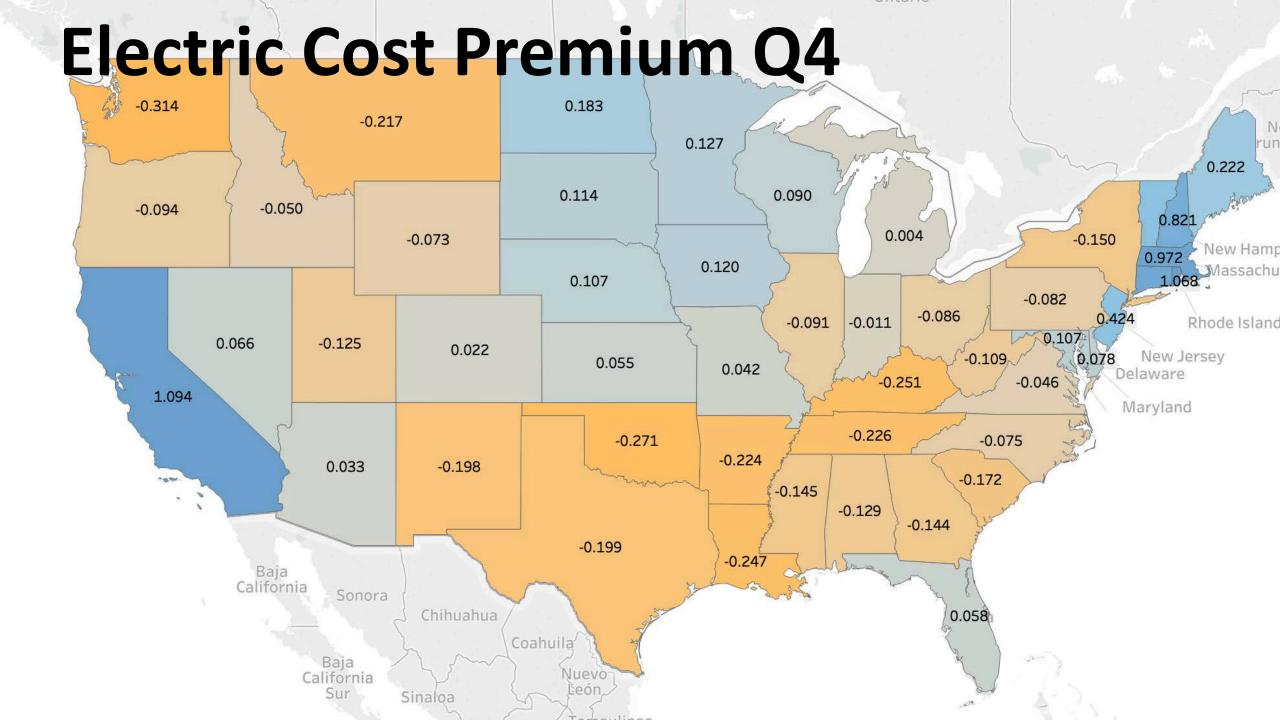
Comparison to Same Quarter, Previous Year

Annual total cost

	ripiace			Cost Shares	Premium for Your Location	increase for the quarter, by item
	Select region		Labor	44%	0.25%	3.74%
STEP 1	West_Region		Electric	10%	4.98%	6.17%
			Rent	28%	13.40%	17.56%
	Select state	_	Supplies	1%		2.49%
STEP 2	Washington		Maintenance	5%		2.24%
			Other	12%		2.49%
	Select metro area					
STEP 3	Seattle					
	Total Cost Increase, in Percent, for Q4 2018 relative to Q4 2017—Customized		7.59%		Compare to USA baseline	3.24%
STEP 4	Enter the rates you charge now:		100			
	Proposed Rate to Cover Cost Increase	Q4 2018	107.59			







Data Sources

- Labor: U.S. Bureau of Labor Statistics Employment Cost Index (ECI) for the private industry workers in the "Transportation and Warehousing" industry. Includes all worker classifications, wages and benefits.
- **Energy:** The U.S. Energy Information Administration Electric Power Prices, by state. The series is a retail electricity price for industrial customers.
- **Rent/Lease/Mortgage:** The growth rate for occupancy cost was approximated with an inflation factor for new warehouse construction.
 - A surcharge for rental rate growth in selected high-cost markets was based on the 2018 Industrial-Logistics Prime Rents report by CBRE Group.
- Repair & Maintenance: PPI for Nonresidential building maintenance & repair, not seasonally adjusted.
- **Supplies** and the **"other"** category were represented with the Producer Price index for core goods final demand (excluding food and energy), not seasonally adjusted.



Impact

Warehouse operators will **communicate with customers** better, having more confidence about the economic forces that matter to costs.

Investors and managers will be able to make plans that take into account **location-specific differences**.

Leadership of GCCA will engage in dialogue about the economic forces that shape the industry.





IARW-WFLO Convention

128th April 7–10, 2019

Santa Ana Pueblo, New Mexico

State of the Association







IARW-WFLO Convention

128th April 7–10, 2019

Santa Ana Pueblo, New Mexico

GROW THE INDUSTRY





Cold Chain Connections



- Members & key nonmembers
- GCCE 2018 hosted FIVE Cold
 Chain Connections about

 100 warehouse professionals
- Hosted year-round





Cold Chain Connections





GCCA's Regional Offices



GCCA Director of Latin America Debbie Corado



GCCA Director of Europe
Julie Hanson



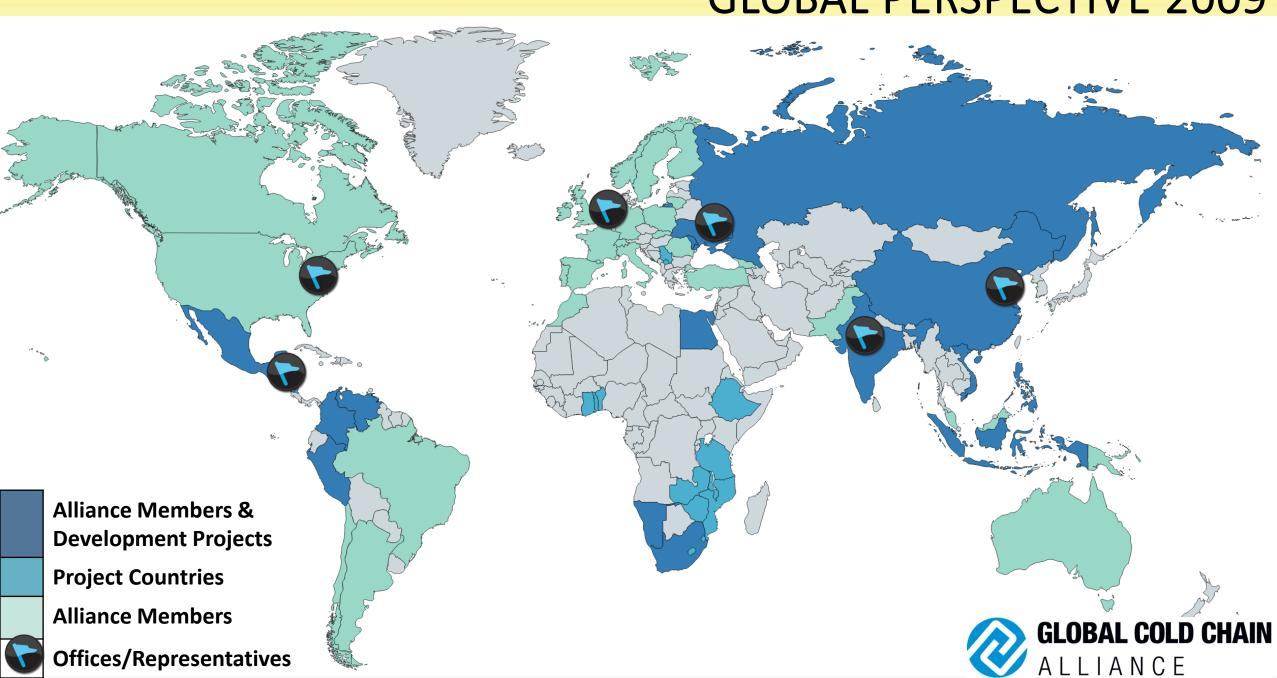
GCCA Director of Brazil
Isabela Perazza



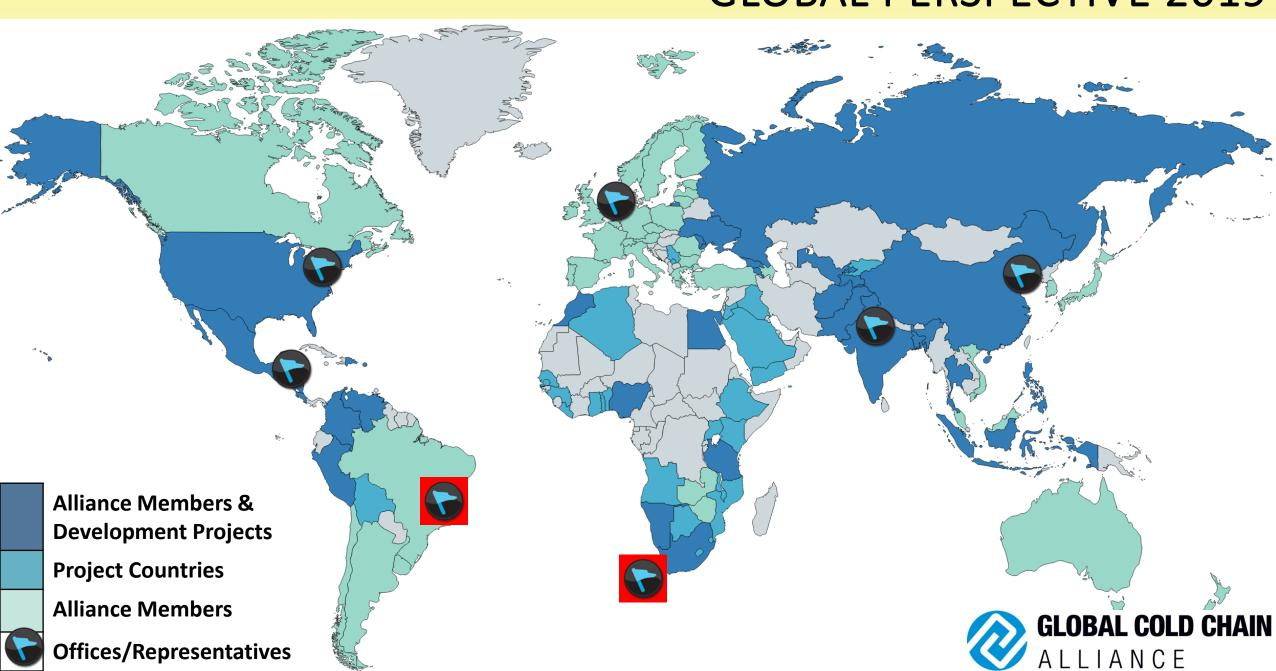
GCCA Director of
South Africa
Lizelle van der Berg



GLOBAL PERSPECTIVE 2009



GLOBAL PERSPECTIVE 2019





General Session Keynote Speakers



JOHN SILEO

Cybersecurity Expert & Author



ALISON BODOR

American Frozen
Food Institute



JOHN LOWE

Jeni's Splendid Ice Creams



CURT STEINHORST

Speaker & Author

