

Global Cold Chain Update: Consolidation

# **Corey Rosenbusch**

President & CEO Global Cold Chain Alliance (GCCA)



22ND GCCA EUROPEAN COLD CHAIN CONFERENCE 20-22 MARCH 2019 | BRUSSELS

### **Global Top 25 IARW Members**

COMPANY	CAPACITY (m <sup>3</sup> )	COMPANY		
1. Americold Logistics	27,755,394	14. Burris Logistics 15. Henningsen Cold Storage		
2. Lineage Logistics	27,323,805	16. Congebec Logistics, Inc.		
3. United States Cold Storage	8,834,460	17. Conestoga Cold Storage		
4. AGRO Merchants Group, LLC	7,241,795	18. Hanson Logistics		
5. Nichirei Logistics Group, Inc.	5,122,122	19. Oxford Logistics Group		
<ol> <li>Kloosterboer</li> <li>NewCold Advanced Cold Logistics</li> </ol>	4,847,354 4,799,837	20. Stockhabo		
8. VersaCold Logistics Services	3,752,280	21. Trenton Cold Storage, Inc.		
9. Cloverleaf Cold Storage	3,650,614	22. Confederation Freezers		
10. Emergent Cold Storage	3,439,660	23. Seafrigo Cold Storage		
11. VX Cold Chain Logistics	2,924,345	24. Nor-Am Cold Storage		
12. Interstate Warehousing, Inc.	2,838,126	25. Friozem Armazens Frigorificos		
13. Frialsa Frigorificos	2,831,610			



CAPACITY (m<sup>3</sup>) 2,035,362 1,828,070 1,635,068 1,503,356 1,240,803 1,088,271 1,084,901 970,627 919,094 837,804 830,301 818,001

### North America Top 25 IARW Members

COMPANY	CAPACITY (m <sup>3</sup> )
1. Americold Logistics	25,142,459
2. Lineage Logistics	22,040,739
3. United States Cold Storage	8,834,460
4. VersaCold Logistics Services	3,752,280
5. Cloverleaf Cold Storage	3,650,614
6. AGRO Merchants Group	3,253,654
7. Interstate Warehousing	2,238,126
8. Frialsa Frigorificos	2,831,610
9. Burris Logistics	2,035,362
10. Henningsen Cold Storage Co	1,828,070
11. Congebec Logistics, Inc	1,635,068
12. Conestoga Cold Storage	1,503,356
13. NewCold Advanced Cold Logistics	1,358,420

COMPANY	CAPACITY (m <sup>3</sup> )
14. Hanson Logistics	1,240,803
15. Trenton Cold Storage, Inc.	970,627
16. Confederation Freezers	919,094
17. Seafrigo Cold Storage	837,804
18. Nor-Am Cold Storage, Inc	830,301
19. WOW Logistics	718,980
20. MTC Logistics	713,762
21. Midwest Refrigerated Services	663,570
22. Interstate Cold Storage, Inc	606,065
23. Hall's Warehouse Corp.	584,044
24. Nova Cold Storage	538,020
25. SnoTemp Cold Storage	516,620



### **PUBLICLY TRADED**





# PRIVATE INVESMENT IN THE INDUSTRY





#### **GLOBAL** W Lineage BAY GROVE CAPITAL -Fenway Partners Partners in Building Businesses PREFERR FREEZER SERV ΡΛΤΖΙΛ [+2 other CS assets] In partnership with Blackstone OAKTREE AGRO Merchants Group Advanced cold logistics Westport Capital Partners LLC actis **Cold Storage** ELLIOTT emergentcold



# US & CANADA





### LATAM & CHINA

#### LATIN AMERICA









#### COLD CHAIN CUSTOMER RESEARCH REPORT



GLOBAL COLD CHAIN ALLIANCE\* Results and findings of GCCA's research into food companies' perceptions of the cold chain, and how cold chain providers can improve their services and relationships with these partners.

#### **About the Research**

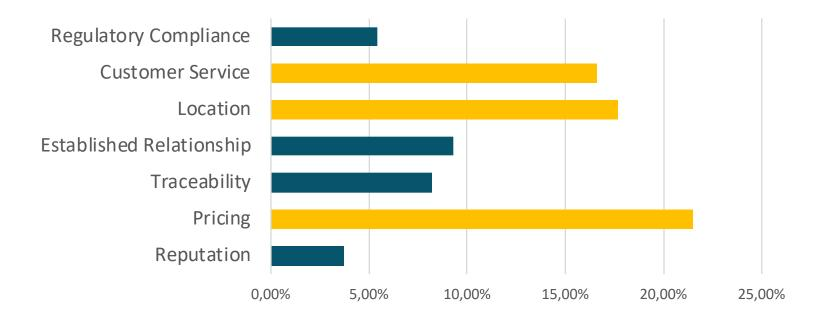






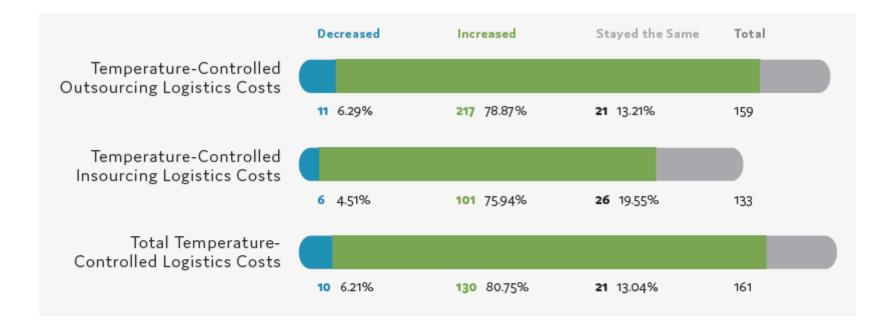


#### Factors in selecting a 3PL partner





#### Temperature-Controlled Logistics Costs in the Last 24 Months



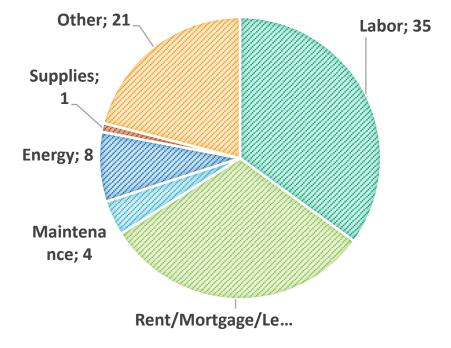


# Warehouse Cost Per Unit Discrepancies

Companies with an *annual revenue greater than \$100,000,000* saw 'Warehouse Cost Per Unit' drop to #4 compared to #1 in overall reporting.

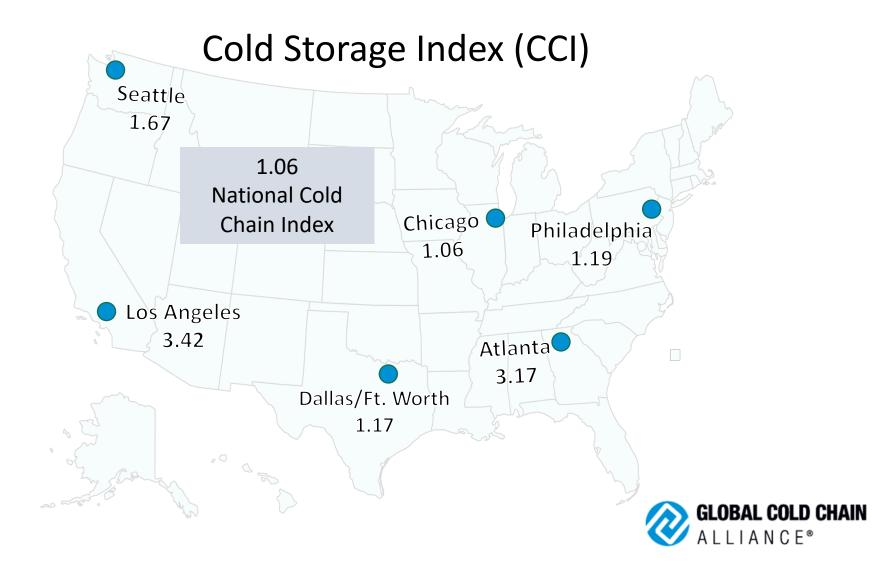
When looking at company type or function, those in *refrigerated or frozen distribution* saw "Warehouse Cost Per Unit" drop to last place (#9).

#### Cold Storage Index (CCI)



Cost Shares are derived from most recent GCCA Productivity & Benchmarking program





#### **COLD CHAIN INDEX**

			Comparison to Same Quarter, Previous Year		
		Cost Shares	Premium for Your Location	Annual total cost increase for the quarter, by item	
Select region	Labor	44%	0.25%	3.74%	
West_Region	Electric	10%	0.00%	1.19%	
	Rent	28%	0.00%	4.16%	
Select state	Supplies	1%		2.49%	
Oregon	Maintenance	5%	•	2.24%	
	Other	12%		2.49%	
Select metro area None					
Total Cost Increase, in Percent, for QIV 2018 relative to QIV 2017	3.35%				
Enter the rates you charge now:	100				
Proposed Rate to Cover Cost Increase	QIV 2018 103.35	]			

STEPS TO CALCULATE YOUR RATE TO COVER COST INCREASE			
STEP 1 - Select Region	Cell D7		
STEP 2 - Select State	Cell D10		
STEP 2.5 - Select Metro Area (if applies)	Cell D13		
STEP 3 - Modify Cost Shares (if necessary)	Cells G7:G11		
STEP 4 - Modify the rates you charge now (if necessary)	Cell F18		



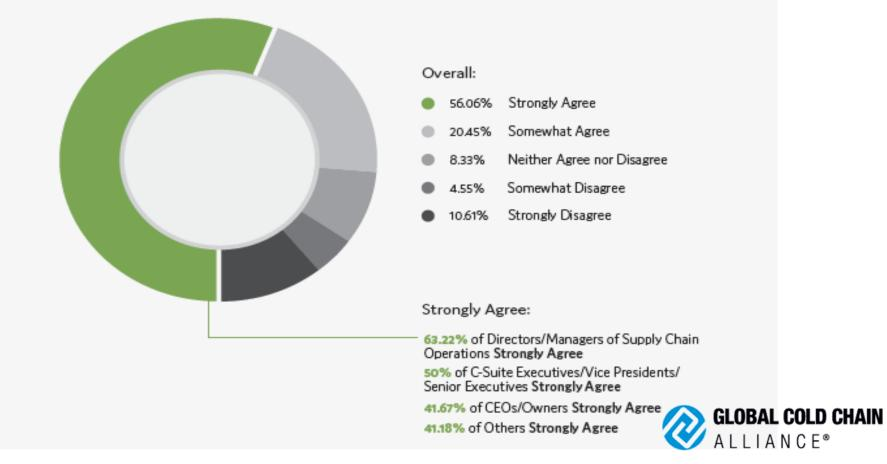
#### Business trends in the next 5 years

Financial Automation & technology Changing market place e-Commerce and non-traditional delivery Food safety & protecting the brand Human resources Operations Quality standards Regulations & compliance Sustainability efforts





#### My cold chain provider plays an important role in my company's food safety.



# **Cold chain 3PL providers** are experts in temperature and supply chain management.

They partner with fresh/frozen food companies and retailers to provide distribution, warehousing and value-added services that enable these companies to:



# Protecting the Food Families Love Video



#### Thank You!

Corey Rosenbusch crosenbusch@gcca.org @CoreyRosenbusch +1 703 373 4300

